

VIBRATION ISOLATOR FLOOR MOUNT WITH HOUSING

Model: PTM-C

INSTALLATION

OPERATION

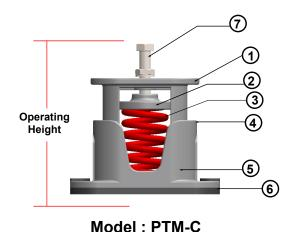
AND

MAINTENANCE MANUAL



Model: PTM-C

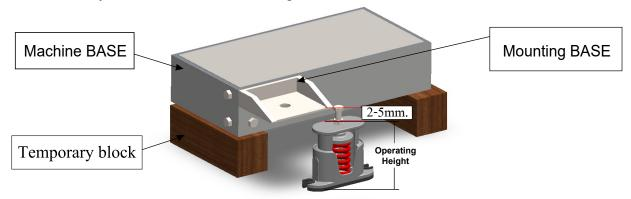
Component



No.	Part
1	Upper Housing
2	Cup
3	Spring Element
4	Snubbers
5	Lower Housing
6	Rubber Pad
7	Leveling Bolt & Nut & Washer

Installation

1. Place machine base and equipment on temporary support or lift equipment. There is a height between the floors. The base of the machine's legs is approximately 2-5mm higher than operating Height (H) of the vibration isolator (H value can be found in tozen catalog) There is a height between the floors. Recommend is at least 50 mm from the bottom of the case in case you want to control the height of the base



- 2. Connect the equipment to system and fill the system or add water(Vibration isolator should be at normal operating weight before adjusting the spring.
- 3. Install Vibration Isolator with mounting base, First, remove the Leveling Bolt + washer and when positioning or installing the vibration isolator, tighten the Leveling Bolt + washer. To attach the mounting base to the vibration isolator. (without to tighten it yet).

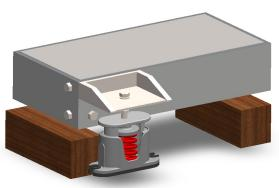


1

4. Transfer the weight of equipment to spring by turning each Leveling Bolt counterclockwise 2 full turns.




5. Repeat step 4 with each vibration isolator in order until spring is pressed and temporary support is loose enough to be able to removed. (In case some temporary support become loose, stop adjusting the Leveling Bolt of the Vibration Isolator at that point and adjusting the Leveling bolt of vibration isolator in another area instead until all temporary supports are loose enough to be removed.



6. Check level of equipment and adjust each vibration isolator so that is the equipment is level. By turning the Leveling Bolt counterclockwise, it will increase the level and turning clockwise will adjust the level down.



7. When the machine base floats on vibration isolator and is level, tight all the Leveling Bolt + washer.



2

PTM-C0124E



TOZEN INDUSTRIAL CO., LTD.

3388/62 18TH FLOOR, SIRINRAT BLDG., RAMA IV RD., BANGKOK 10110 THAILAND

TEL: (66) 0-2029-0100 FAX: (66) 0-2029-0111 URL: www.tozen.co.th

TOZEN CORPORATION

8-4, ASAHI YOSHIKAWA SAITAMA 342-008 JAPAN

TEL: 048-993-1030 FAX: 048-993-1038